Turkey



Location and main indicators

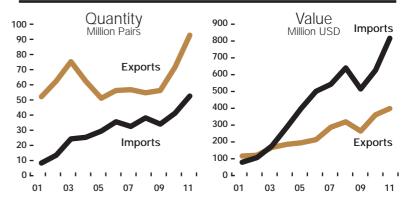
Ankara Capital Turkish Language Area 783 560 km² **Population** 74 million 778 billion USD **GDP 2011** GDP per capita 10 522 USD Δ GDP 2011 +8.5% Δ GDP last 5 years +18.6%

Currency Turkish lira (TRY)



Footwear industry

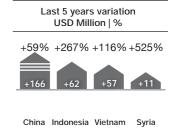
	Value		Quar	Prices	
2011	Million USD	World Rank	Million Pairs	World Rank	USD
Exports	398	27	93	15	4.30
Imports	816	24	52	36	15.63
Production			188	12	
Consumption			148	21	



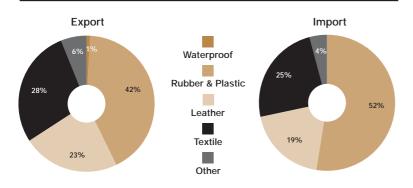
Main trading partners 2011

Export Markets	Million USD	Value Share	Million Pairs	Quantity Share	Last 5 years variation USD Million %			
Russian Fed	d. 74	18%	4	4%	+606%	+389%	+60%	-50%
Iraq	59	15%	26	28%				
Saudi Arabi	a 29	7%	8	9%	+63	+46	+10	
Germany	19	5%	3	3%				-9
UK	12	3%	1	1%	Russian Fed	Iraq	Saudi Arabia	Greece

Import Origins	Million USD	Value Share	Million Pairs	Quantity Share
China	451	55%	38	73%
Vietnam	107	13%	5	10%
Indonesia	86	11%	4	8%
Italy	72	9%	1	1%
India	16	2%	1	1%



Types of footwear traded 2011 (quantity)



Recent developments

Istanbul and Izmir are the main centers of the Turkish footwear industry. The industry also has a relevant presence in Konya, Bursa, Ankara, Gaziantep, Manisa and Denizli. Both exports and imports increased strongly in 2011. In the last five years Turkey has substantially increased its exports to neighbouring Russia and Iraq, which became its main clients, to the detriment of other European countries.

Sectorial organizations

 $T.A.S.D. - Footwear\ Industrialists\ Association\ Of\ Turkey\ |\ http://www.tasd.com.tr$

Fairs & Events

Ayakkabi, Izmir (Jan; Jun) | www.izfas.com.tr AYMOD, Istanbul (Apr; Nov) | www.cnraymod.com AYSAF, Istanbul (Mar; Oct) | www.cnraysaf.com IDF - Istambul Leather Fair, Istanbul (Jan) | www.istanbulderifuari.net

83 www.worldfootwear.com