Slovakia



Location and main indicators

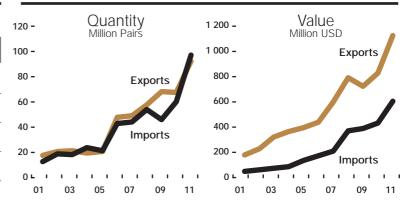
Capital Bratislava Language Slovak Area 49 040 km² **Population** 5 million GDP 2011 96 billion USD GDP per capita 17 644 USD Δ GDP 2011 +3.3% △ GDP last 5 years +19.6% Currency



Footwear industry

	Value		Quantity		Prices
2011	Million USD	World Rank	Million Pairs	World Rank	USD
Exports	1 122	17	92	16	12.17
Imports	604	30	97	25	6.23
Production			22	47	
Consumption	·	·	26	68	

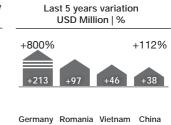
Euro (EUR)



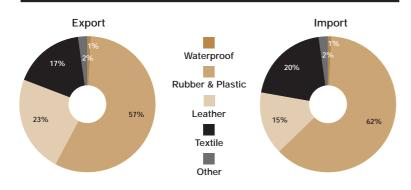
Main trading partners 2011

Export Markets	Million USD	Value Share	Million Pairs	Quantity Share	Last 5 years variation USD Million %	
Germany	487	43%	15	16%	+155% +565% +268% +268%	
Austria	118	11%	5	5%		
Hungary	89	8%	43	47%	+295 +100 +65 +62	
Czech Rep.	86	8%	10	11%		
Poland	60	5%	8	9%	Germany Austria Hungary Czech Rep.	

Import Origins	Million USD	Value Share	Million Pairs	Quantity Share
Germany	240	40%	20	20%
Romania	99	16%	4	4%
China	73	12%	59	60%
Czech Rep.	53	9%	3	3%
Vietnam	47	8%	6	6%



Types of footwear traded 2011 (quantity)



Recent developments

In Slovakia the footwear industry is concentrated in Bardejov, Partizánske and Bánovce, Bebravou and Komárno. Slovak exports and imports of footwear have grown instep and almost continuously throughout the last decade reaching new all-time highs in 2011. Germany, Austria, Hungary and the Czech Republic are Slovakia's main clients and exports to those countries grew substantially in the last five years. China is the main supplier.

Sectorial organizations

Association of Leather and Shoe Industries of Slovakia | www.zkop.sk

Fairs & Events

n.a.

75 www.worldfootwear.com