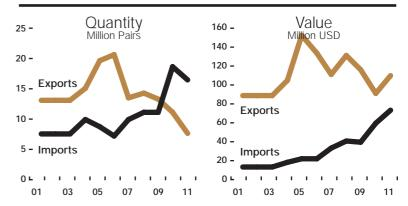
# **Pakistan**





#### Footwear industry

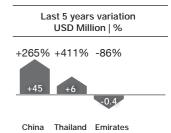
	Value		Quantity		Prices
2011	Million USD	World Rank	Million Pairs	World Rank	USD
Exports	110	50	8	53	14.35
Imports	73	74	16	64	4.46
Production			299	6	
Consumption	·	·	308	12	



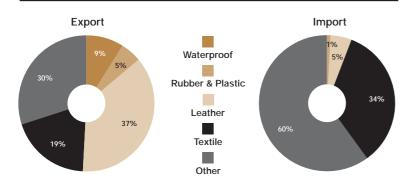
# Main trading partners 2011

Export Markets	Million USD	Value Share	Million Pairs	Quantity Share	Last 5 years variation USD Million   %	
Germany	23	21%	2	23%	+154% +195% -84% -65%	
Italy	16	14%	1	16%		
Emirates	13	12%	1	13%	+14 +10	
Saudi Arabia	a 10	9%	1	8%	-16 -19	
UK	9	8%	1	9%	Germany Italy Afghanistan Saudi	

Import Origins	Million USD	Value Share	Million Pairs	Quantity Share
China	63	86%	10	63%
Thailand	8	11%	5	31%
Vietnam	1	1%	0	1%
Indonesia	0	0%	0	0%
Italy	0	0%	0	0%



## Types of footwear traded 2011 (quantity)



### Recent developments

The footwear industry is an important force in the Pakistani economy, particularly in the region of Lahore. Official statistics show the volume of exports declining in 2011, while their value increased considerably. Germany and Italy are Pakistan's main markets, closely followed by the United Arab Emirates and Saudi Arabia. China is Pakistan's main supplier.

## Sectorial organizations

PFMA - Pakistan Footwear Manufacturers Association | www.pakfootear.org

#### Fairs & Events

IGATEX Pakistan, Lahore (Oct) | www.igatex.pk

63 www.worldfootwear.com