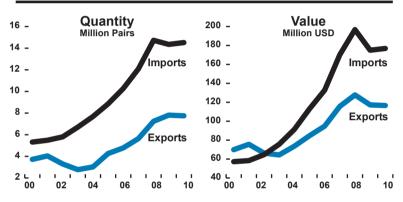


Location and main indicators

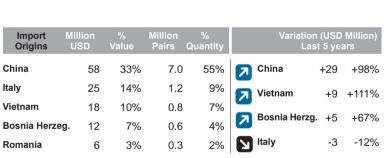
Footwear industry

	Valu	le	Quan	Prices	
2010	Million USD	World Rank	Million Pairs	World Rank	USD
Exports	117	44	8	42	15.04
Imports	177	46	15	59	12.18
Production	155		3		47.00
Consumption			11		

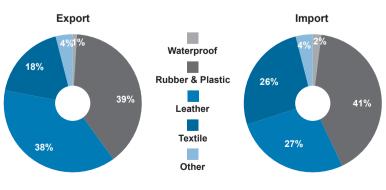


Main trading partners 2010

Export Markets	Million USD	% Value	Million Pairs	% Quantity	Variation (USD Million) Last 5 years		
Germany	28	24%	0.7	12%	Germany	+9	+51%
Croatia	16	14%	0.7	13%	Italy	+5	+54%
Italy	13	11%	1.5	29%		2	750/
Serbia	9	7%	0.3	6%	USA USA	-3	-75%
France	8	7%	0.2	3%	Serbia	+3	+65%



Types of footwear traded 2010 (quantity)



Sectorial organizations

ZAVOD IRCUO - Technological Center for Leather and Shoe Industry | www.zavod-ircuo.si

Recent developments

Gorenjska is the most import center of the small Slovenian footwear industry, followed by Dolenjska and Prekmurje. In 2010 employment in the Slovenian footwear industry fell some 15%, to around 1,500 workers, while both imports and exports have stabilized. Over the last decade Slovenia went from having a small trade surplus in footwear to a significant deficit but some Slovenian companies have been quite successful abroad. Germany, Italy and Croatia are the country's main clients. Imports from Asia, particularly China, have shown a strong upward trend.

Fairs & Events

n.a.