Serbia



Location and main indicators

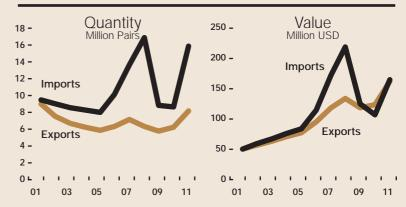
 $\begin{array}{lll} \text{Capital} & \text{Belgrade} \\ \text{Language} & \text{Serbian} \\ \text{Area} & 88\ 360\ \text{km}^2 \\ \text{Population} & 7\ \text{million} \\ \text{GDP 2011} & 45\ \text{billion USD} \\ \text{GDP per capita} & 6\ 081\ \text{USD} \\ \text{Δ GDP 2011} & +1.8\% \\ \end{array}$

Δ GDP last 5 years +8.5% Currency Serbian dinar (RSD)



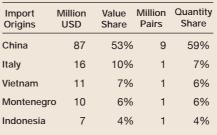
Footwear industry

	Va	llue	Quar	Prices	
2011	Million USD	World Rank	Million Pairs	World Rank	USD
Exports	162	41	8	52	20.08
Imports	164	51	16	66	10.37
Production			4	87	
Consumption			12	97	



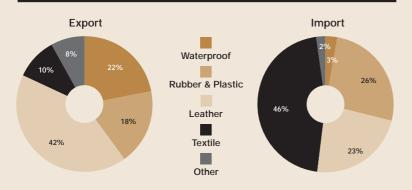
Main trading partners 2011

Export Markets	Million USD	Value Share	Million Pairs	Quantity Share	Last 5 years variation USD Million %
Italy	56	34%	2	31%	+414% +238% -18%
Montenegro	26	16%	2	20%	
Bosnia Herz	2. 24	15%	1	18%	+21 +17 +6
China	7	4%	1	6%	-12
Macedonia	6	3%	0	5%	Montenegro Bosnia China Italy





Types of footwear traded 2011 (quantity)



Recent developments

The Serbian footwear industry is composed of more than 200 firms, mostly in the areas of Vojvodina, Zajecar, Vranje and Novi Pazar, employing some 8 thousand workers. Official figures show imports almost doubling in 2011 to some 16 million pairs, while exports increased by 31%. Italy, Montenegro and Bosnia Herzegovina are the main export markets and China is the most important supplier.

Sectorial organizations

Serbian Chamber of Commerce | http://www.pks.rs

Fairs & Events

n.a.

73 www.worldfootwear.com